

# **WOWEE-WAH**



- **User Manual**
- Mode d'emploi■ Instrukcja obsłu
- Instrukcja obsługi
- Bedienungsanleitung

#### Dear Customer!

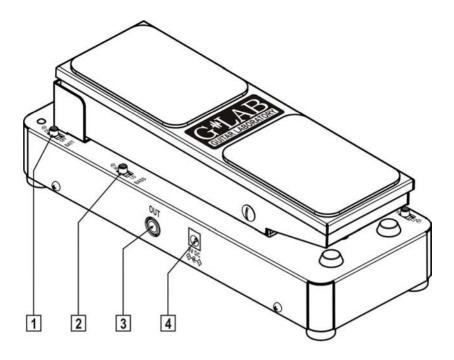
Thank you for choosing our product.

Wowee is a classic wah-wah effect that enables you to create your own tones and features a new comfortable switching mode.

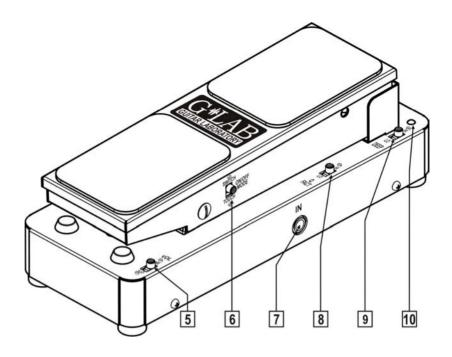
#### Basic characteristics:

- Full analogue circuitry with an increased voltage, which ensures functionality without distortion and a lower noise level.
- Photo element instead of potentiometer, which ensures smaller resistance to motion (thanks to that, the smaller effort allows you to operate the pedal faster) and allows greater reliability.
- BASS switch (LOW bass attenuation like in typical wah-wah, HIGH without bass attenuation)
- DEEP switch to control the depth of the resonance circuit functionality
- Q FACTOR switch (quality factor of the resonance circuit) decreases boosting of resonance frequency
- VOLUME switch to control the output signal level
- Two ON/OFF switching modes: classic uses the switch located in front of the pedal (SWITCH mode), or our new mode, simply by placing the foot on the wah-wah pedal (TOUCH mode).
- BATTERY power-switch to avoid having to unplug your cable from the Jack IN connector
- Power supply "switching off function" that protects from accidental battery discharging after unplugging your cable Jack IN connector.
- Click less TRUE BYPASS circuit that is based on photo resistors
- Two backlighted indicators (on the left and right side of the wah-wah) visualising active mode of the wah-wah effect (yellow colour) to make it easy for you to find the wah-wah on a dark stage
- Regulation of the resistance to motion force
- Powder coated case and stainless steel elements
- 9V supply from a battery or regulated adapter (9 V DC, 10 mA consumption)

#### **Structure**



- 1 BATTERY ON/OFF switch
- 2 BASS switch
- 3 OUT connector
- 4 9V DC power supply
- 5 VOLUME switch
- 6 ON/OFF mode switch
- 7 IN connector
- 8 Q FACTOR switch
- 9 DEEP switch
- 10 Active mode indicators



#### Switches' functions

- BATT BATTERY power switch,OFF position switch off the battery supply
- BASS Switch, LOW – bass attenuation like in a classic wah-wah, HIGH – without bass attenuation,
- DEEP Switch changing the effect intensity, HIGH position – decreases the signal level of the frequencies behind the resonance what increases effect intensity in all range of pedal regulation, a side effect is attenuation of the signal (it is recommended to set VOL switch on HIGH position),
- Q FACTOR Quality factor of the resonance circuit switch,
  HIGH position increases resonance signal level especially of low part of the regulation band (high pedal positions) what intensifies the wah-wah effect,

**VOLUME** – Volume of the effect signal, HIGH position – increases the signal by 3,5dB

# **ON/OFF MODE** – Switching mode switch:

SWITCH position- classic mode by using of the switch located in front of the pedal,

TOUCH position – Pressure activated mode by placing the foot on the wah-wah,

# Basic ideas of the tone switches' settings

sound	BASS	DEEP	Q FACT	view description	
clean	LO	НІ	НІ	•	Classic, deep wah-wah effect with bass attenuation.
crunch	НІ	LO	effect on low part regulation band, VOL=HI position		High intensity of the wah-wah effect on low part of the regulation band, VOL=HI position – boosts the signal for more overdrive.
	НІ	НІ	LO	<b>A</b>	Low intensity of the wah-wah effect on low part of the regulation band, reducing choking of the gain by low frequencies of regulation.

high overdrive	HI	LO	LO	<b>A</b>	Low intensity of the wah-wah effect assuring its legibility, VOL=HI position – boosts the signal for more overdrive.
	LO	LO	н		High intensity of the wah-wah effect on middle and low part of the regulation band, VOL=HI position – boosts the signal for more overdrive.

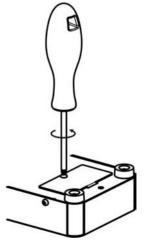
# **Power supply**

It is recommended to supply the WOWEE-WAH with a 9 V DC regulated adapter (10 mA consumption). Before plugging the adapter please check the pin polarisation.



ATTENTION: Damages caused by improper power supply causes the loss of the warranty.

WOWEE-WAH can be also powered with a 9V battery. To exchange the battery you should unbolt the screw holding the cover, remove the cover and plug the battery. It is recommended to use high capacity alkaline batteries.



To power on the WOWEE-WAH in case of supplying from the adapter it is needed to plug the MONO JACK pin to IN connector (BATTERY switch can stay in any position). In case of supplying from the battery it is needed to plug the MONO JACK pin to IN connector and to set the battery switch in ON position. It enables easy battery supplying switching off (without necessity of plugging off the Jack from IN connector).

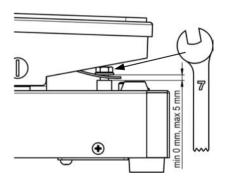
#### Connecting to your gear

It is recommended that you connect the WOWEE-WAH between the guitar and amp, and if using other guitar effects between the guitar and stomp boxes. The best sound is usually achieved by placing your WOWEE-WAH first in your signal chain.

### Regulation of the resistance to motion force

WOWEE-WAH posses the ability to adjust the resistance to motion force by using the spring set screw. For regulation it is needed to use the 7 mm open ended spanner. Screwing in of the screw increases the resistance to motion.

ATTENTION: Do not screw out the screw more than indicated on the picture.



# **Technical parameters**

Dimensions: width 99 mm

depth 250 mm

height 85 mm

Weight 1,4 kg

Power supply 9V DC (regulated)

Power consumption 10 mA

#### **FCC Compliance**

This device complies with Part 15 of the FCC Rules. Operation is subject to the following two conditions: (1) this device may not cause harmful interference, and (2) this device must accept any interference received, including interference that may cause undesired operation.

**NOTE:** This equipment has been tested and found to comply with the limits for a Class B digital device, pursuant to Part 15 of the FCC Rules. These limits are designed to provide reasonable protection against harmful interference in a residential installation. This equipment generates, uses and can radiate radio frequency energy and, if not installed and used in accordance with the instructions, may cause harmful interference to radio communications. However, there is no guarantee that interference will not occur in a particular installation.

If this equipment does cause harmful interference to radio or television reception, which can be determined by turning the equipment off and on, the user is encouraged to try to correct the interference by one or more of the following measures:

- Reorient or relocate the receiving antenna.
- Increase the separation between the equipment and receiver.
- Connect the equipment into an outlet on a circuit different from that to which the receiver is connected.
- Consult the dealer for help.

#### **Declaration of Conformity**

Elzab Soft Sp. z o.o., ul. Kruczkowskiego 39, 41-813 Zabrze, Poland, declare under sole responsibility, that the following product:

# G LAB/ WOWEE-WAH (G LAB WW-1)

conforms with requirements of the EC Council Directives:

- 2006/95/EEC Low Voltage Directive,
- 2004/108/EEC Electromagnetic Compatibility,

and holds CE mark. Above named product conforms with the following standards:

- PN-EN 60065:2004 /EN 60065:2002/ Audio, video and similar apparatus -Safety requirements.
- PN-EN 55103-1:2000 /EN 55103-1:1996/ Electromagnetic compatibility -Product family standard for audio, video, audio-visual and entertainment lighting control apparatus for professional use - Part 1: Emission
- PN-EN 55103-2:2001 /EN 55103-2:1996/ Electromagnetic compatibility -Product family standard for audio, video, audio-visual and entertainment lighting control apparatus for professional use - Part 2: Immunity

Arkadiusz Kocik

President of the Elzab Soft Sp. z o.o. Board of Directors

Copy of original EC declaration of conformity is available for download on our website http://www.glab.com.pl

#### DO NOT PLACE THIS PRODUCT INTO THE WASTE CONTAINER!

This device is marked with a cross-lined waste container symbol according to 2002/96/EU Directive on Waste Electric and Electronic Equipment.

Such marking informs that after usage equipment can not be trashed together with other household waste.

An user obligation is to return wasted equipment to a party collecting wasted electric and electronic equipment. Parties collecting such equipment organise a system, including local collection points, shops and other units, allowing to return such equipment. This Directive assures an user free of charge utilisation of such delivered equipment.

This device is made of materials which can be recycled or utilised after becoming out of use. Proper handling of wasted electric and electronic equipment reduce demand for row materials and contribute in avoiding harmful consequences for environment and health of people caused by dangerous components and not proper storing and utilising of such equipment.



# G LAB is a brand of Elzab Soft sp. z o.o.

# **COMPANY ADDRESS**

Elzab Soft sp. z o.o.

ul. Kruczkowskiego 39, 41-813 Zabrze , Poland phone: +48 32 272 20 21, fax : +48 32 272 81 90

Sales & Export Department .....

phone: +48 32 272 20 21 ext. 308

e-mail: glab@glab.com.pl

Technical Support .....

phone: +48 32 272 30 51 ext. 64

e-mail: help@glab.com.pl

www.glab.com.pl